

# **Aplex R3**



Aplex R3, from Acoustic Polymers Ltd, is a glass-sphere syntactic foam made by using a high-performance epoxy resin as the polymeric binder. The product can be supplied as a 3 part 'liquid' kit, or as a moulded product in rod or sheet form. Supplied in 3 component kit form it presents the end-user with the option of casting detailed shapes without subsequent and costly machining. The cured product is hard, tough and of low specific gravity. Mouldings can be easily machined to produce intricate and detailed components.

Precision Acoustics Ltd Hampton Farm Business Park, Higher Bockhampton, Dorchester, Dorset DT2 8QH, UK

# THIS COMBINATION OF PROPERTIES PRODUCES A MATERIAL THAT CAN BE USED IN AREAS SUCH AS:

- Structural buoyancy modules
- Transducer construction
- Thermal insulation cladding
- Acoustic de-coupling and isolation

The system exhibits a high hydrostatic compressive strength and excellent chemical resistance to a wide range of media.

Aplex R3 is part of a range of syntactic foams and provides the greatest the greatest buoyancy strength within the range whilst also achieve a high crush strength.

### TYPICAL PROPERTIES

Appearance	Orange	
Mix ratio (by mass)	2.80:1.63:0.57 (A:B:C)	
Shore D hardness	70 ± 3	
Density	570 ± 20 kg / m³	
Average wave speed (1 MHz to 10 MHz)	2035 ± 30 m / s	
Acoustic impedance	1.16 MRayls	
Tensile strength	28.0 ± 2 MPa	
Tensile modulus	1.7 ± 0.05 GPa	
Poisson's ratio	0.375 ± 0.05	
Hydrostatic crush strength	>6.2 MPa / >900 psi	
Equivalent ocean failure depth	>600 meters / >2050 feet	
Operating temperature of cured material	130 °C (long-term) 160 °C (short-term <30 mins)	

## **CURING TIMES**

Pot life	2-3 hours	
Gel time	5-6 hours	
Cure time	@ 20 °C	1-2 weeks
	@ 60 °C	16 hours

#### **INSERTION LOSS**

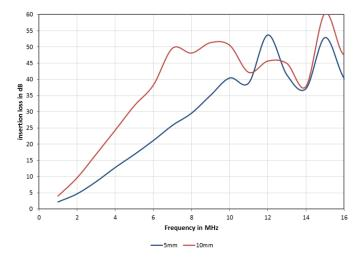
Insertion loss (IL) is defined as

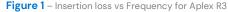
 $IL = -20 \log_{10} \left( \frac{P_t}{P_i} \right)$ 

where  $P_t$  is the amplitude of the acoustic pressure transmitted through a sample and  $P_i$  is the amplitude of the acoustic pressure incident upon it.

This has been experimentally determined for two samples of Aplex R3, and this is shown in Figure 1.

The dynamic range of IL measurement is approximately 40 dB and values higher than this cannot be guaranteed.



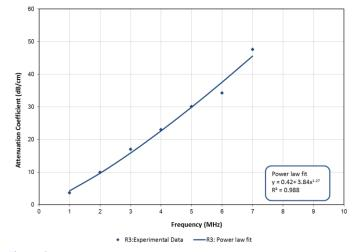


#### **ATTENUATION**

Attenuation ( $\alpha$ ) is evaluated from the measurement of Insertion Loss for 2 samples of the same material, but of different thicknesses. It is calculated as

$$\alpha = \frac{\mathrm{IL}_1 - \mathrm{IL}_2}{\Delta z}$$

where  $IL_1$  is Insertion loss of sample 1,  $IL_2$  is Insertion loss of sample 2 and  $\Delta z$  is the difference of between the thickness of the two samples. This has been experimentally determined for Aplex R3, and this is shown in Figure 2.





#### ECHO REDUCTION

Echo Reduction (ER) is defined as

 $ER = -20 \log_{10} \left( \frac{P_r}{P_i} \right)$ 

where  $P_r$  is the amplitude of the acoustic pressure reflected from a sample and  $P_i$  is the amplitude of the acoustic pressure incident upon it.

The dynamic range of ER measurement is approximately 40 dB and values higher than this cannot be guaranteed Echo reduction data has not yet been measured. This will be provided as the data becomes available

#### PHASE VELOCITY

Phase velocity is evaluated from the measurement of transit time across 2 samples of the same material.

Phase velocity data has not yet been measured. This will be provided as the data becomes available

All information is based on results gained from experience and tests, and is believed to be accurate but is given without acceptance of liability for loss or damage attributable to reliance thereon as conditions of use lie outside the control of Precision Acoustics Ltd or Acoustic Polymers Limited.